## StainlessSteel, Simplex, Single-Stage Packages for Fast Installation, Low Water Usage and Quiet Operation



Closed-Coupled Pump & Motor Package. Water Usage is 1.5-3 Gallons per Minute. Models 101 & 102BLMS.



(11)


Close-Coupled Pump & Motor Package with Standard. Stainless Steel Tank for 100% Recirculation. Water Usage is 1-2 Gallons per Hour. Models 101 & 102BLRS.



Pedestal Pump Package with Stainless Steel Coupling Guard, Coupling and Motor. Water Usage is 1.5-3 Gallons per Minute. Models 501 & 502BLMS.

Simplex, vacuum pump packages include standard, stainless steel bases with 6" legs and stainless steel separator/mufflers. Also included are service liquid lines with hand valve, strainer, solenoid valve, water flow controller and piping. Internal stainless steel pump parts are 316 and outside stainless steel parts are 304.

Water consumption is 1.5-3GPM (2GPM Nominal). This can be reduced with a water saver option which provides 50% recirculation.



Pedestal Pump Package with Standard, Stainless Steel Tank for 100% Recirculation. Water Usage

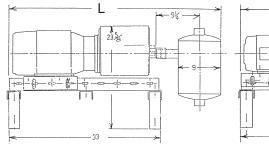
501 & 502BLRS.

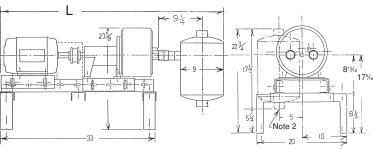
Simplex, vacuum pump packages with 100% recirculation. Standard bases mount on top of a standard. 35-gallon, stainless steel, recirculation tank. Tanks include stainless steel float valve for automatic make-up water control. Pumps include a stainless steel, inlet check valve. Also included are service liquid lines with hand valve, strainer, water flow controller and piping for easy pump

All of these packages are quiet enough that you can easily carry on a conversation right next to them.

priming and optional primary water usage. These tanks can

also be added to Lyco Wausau pump packages in the field.





Close-Coupled Pump Packages w/o Recirculation Tank, Models 101 & 102BLMS, and w/ Recirculation Tank. Models 101 & 102BLRS (\*1):

	HP	RPM	LGTH (L)	WDTH <sup>*</sup> (W)	HGHT(H) W/O REC. TNK.	HGHT(H) W/REC. TNK.(*3)	WGT	SHIP WGT	ADD FOR REC. TNK
-40	3	1750	46¾	20	23%	39%	150	200	115
-80	5	1750	46¾	20	23%	295%	170	220	115
-120	7.5	1750	46¾	20	23%	39%	225	275	115
-160	10	1750	46¾	20	23%	39%	250	300	115

## Pedestal Pump Packages w/o Recirculation Tank, Models 501 & 502BLMS,

and w/ Recirculation Tank, Models 501 & 502BLRS (*1):												
-40	3	1750	48	20	235/	39%	235	285	115			
-80	5	1750	50	20	235//	395/8	255	305	115			
-120	7.5	1750	54	20	235/	39%	310	375	115			
-160	10	1750	58	20	23%	39%	335	450	115			

- \*1) Dimensions in inches and weight in pounds.
- \*2) Separator/muffler connections, top and bottom: 2" OD tube.
- \*3) Recirculation tank overall dimensions: 33(L) x 20(W) x 16(H).